# Martinsville City Schools

Mrs. Sheilah Williams, School Nutrition Director



# **Nutritious and on sale**

Each time you get a new grocery advertising circular,

let your child cut out pictures of healthy foods he wants to eat that week. He could glue them on paper to make an illustrated grocery list. Then, he can use his list when you go to the store or shop online together.

## Be an example

Your youngster watches what you do. So if you go for a run or a bike



ride, mention it to her. Or better yet, invite her to join you! Take walks with her after din-

ner, follow along with a yoga video, or announce that it's time for morning stretches. You'll put her on the path toward developing a lifelong fitness habit.



Many beans and other legumes are "twofers"—they belong to

both the protein and vegetable food groups. To add more legumes to your child's diet, use pinto beans in tacos, toss chickpeas into salads, and stir lentils into soups. Note: Green beans, green lima beans, and green peas count only as vegetables.

#### Just for fun

**Q:** Why do you go to bed every night?

**A:** Because your bed won't come to you.



A healthy start Many things may have changed

in your youngster's world this year, but here's one that remains the same: She needs a balanced diet to stay healthy. Here are answers to questions you might have as the new school year gets in full swing.

#### Q: My daughter says she's not hungry for breakfast when she wakes up. What can I do?

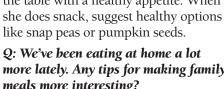
A: A complete breakfast gives your child energy and helps her focus in school. Have her do the rest of her morning routine before she eats, or let her eat in school if that's an option. Also, she may be more interested if she gets to eat something other than breakfast foods. You could heat up last night's leftovers, or microwave a baked potato and let her pick the toppings.

## Q: My child wants to snack all day when she's home. How can I encourage good habits?

**A:** Your daughter may not be eating enough at meals if she's hungry soon afterward. Discourage snacking 1-2 hours before each meal so she comes to the table with a healthy appetite. When like snap peas or pumpkin seeds.

# more lately. Any tips for making family meals more interesting?

**A:** Ask your youngster to think of fun themes, such as Macaroni Monday or Souper Saturday. Or if you normally like going out for Thai or Mexican food, look up recipes for your favorite dishes and make them together. When the weather is nice, you might find a nice spot and



eat outdoors.

# Gym-in-a-box

Encourage your child to get more physical activity with a portable "gym." Let him fill a big box or bin with fun equipment, then find creative ways to use it. Share these ideas to get him started.



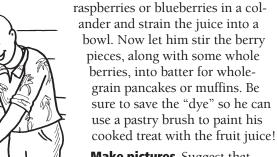
- **Bubble wrap.** See how fast you can pop all the bubbles with your feet.
- Twister mat. Starting with each hand or foot on separate circles, do cartwheels or crab walks (walking on all fours—but upside down).
- Hula-hoop. Lay the hoop on the floor, and jump in and out of it 10 times.

**Creative cooking for kids** 

Want to boost the odds that your child will eat healthy foods? Do kid-friendly activities like these.

Play with shapes. Let your youngster use cookie cutters to make shapes from food. He might be more apt to eat spinach and mushroom quesadillas if they're shaped like dinosaurs. Or maybe he'll try cucumber and cream cheese sandwiches if he gets to cut them into star shapes.

**Add color.** Does your child hesitate over whole grains? Try this. Ask him to squish



Make pictures. Suggest that your youngster create a masterpiece on his plate. Offer a few healthy foods—including some he enjoys and others he's not as keen

on. He might make low-fat cottage cheese "clouds" and a pineapple "sun" shining down on a field of "flowers" with green bean "stems" and strawberry "petals." ♥





# **Smart swaps**

During the spring and summer, we took fewer

trips to the grocery store, which meant we didn't always have the ingredients we needed. The good news is, I learned to swap in different ingredients, and sharing my discoveries with my son Blake has helped him be more flexible about what he eats.

I asked Blake to make a chart labeled "Don't have that? Use this!" For example,

when we ran out of butter to bake oatmeal raisin cookies. I used an equal amount of mashed overripe bananas instead. When we didn't have pasta or ground

beef, I made couscous, stirred in pasta sauce, and heated up frozen turkey meatballs to put on top.

Each time we substitute an ingredient. Blake adds it to the chart so we remember for next time. We often discover that foods taste just as good—and sometimes even better—with a creative swap. ▶

To provide busy parents with practical ways to promote healthy nutrition and physical activity for their children

Resources for Educators, a division of CCH Incorporated 128 N. Royal Avenue • Front Royal, VA 22630 800-394-5052 • rfecustomer@wolterskluwer.com www.rfeonline.com

Nutrition Nuggets™ is reviewed by a registered dietitian. Consult a physician before beginning any major change in diet or exercise. ISSN 1935-4630

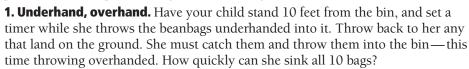


# **Aim and throw**

Help your youngster get exercise and improve

her throwing skills with these backyard games.

**Materials**: 10 beanbags (or balled-up pairs of socks), empty recycling bin or other large container



**2. Throwing challenges.** Ask your youngster to write five challenges on separate index cards. Examples: "Use the hand you don't normally throw with." "Lift one leg and throw under it." "Throw backward over your shoulder." Take turns selecting a card and using that motion to throw a beanbag into the bin (from 10 feet away). The first person to complete all of the throws wins. ●



# **Rice bowls**

For an easy, healthy approach to dinner, get the whole family involved. Just cook a batch of brown rice, and try these build-yourown rice bowls.

## Put an egg on it

Add: raw vegetables (shredded carrots, baby kale leaves, diced cucumbers, thinly sliced scallions) and a sunnyside-up egg

Top with: sesame seeds and a drizzle of low-sodium soy sauce



**Burrito in a bowl** 

**Add:** cooked black beans, halved pitted black olives, and low-fat shredded cheddar cheese

Top with: avocado chunks and salsa

## How about some hummus?

Add: mixed oven-roasted vegetables, such as brussels sprouts, broccoli, butternut squash, and sweet potatoes



**Top with:** hummus sauce (slowly whisk warm water into hummus until it's the consistency of salad dressing)

